




Short stature

Rasha Odeh MB,BS.MRCPCH





Assistant professor of pediatric endocrinology
University of Jordan

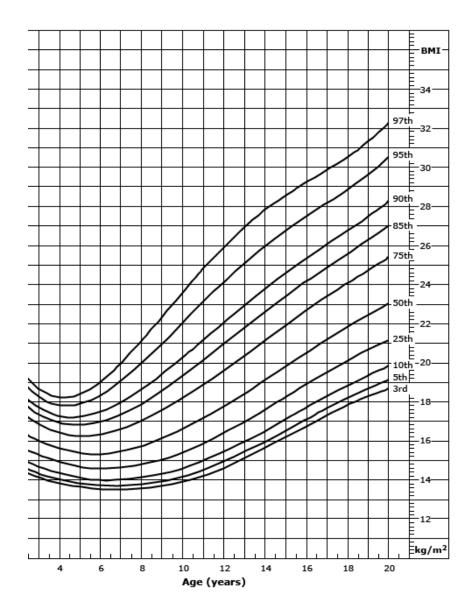
Growth

- Growth in childhood, one of the most fascinating, complex and dynamic biological processes, is tightly controlled and regulated.
- remains one of the most useful of all indices of public health and economic well being, specifically in developing countries and countries in transition

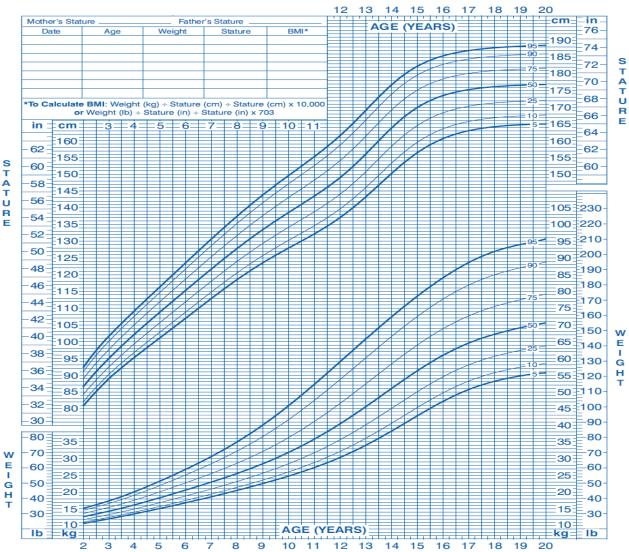
Growth Parameters

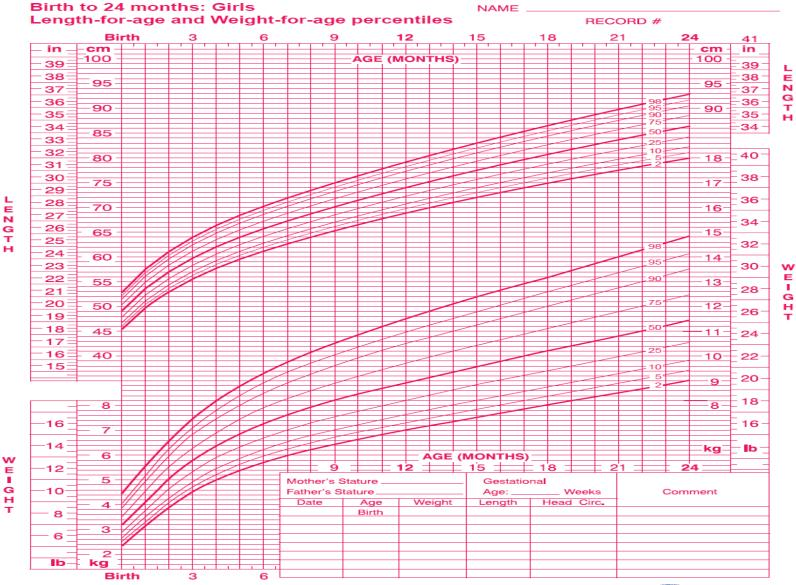
- Weight for age
- Height (length) for age
- Weight for length
- Body mass index for age
- Head circumference for age

overweight:
BMI>85th<95th
percentile
Obese:
BMI>95th
percentile



RECORD # _

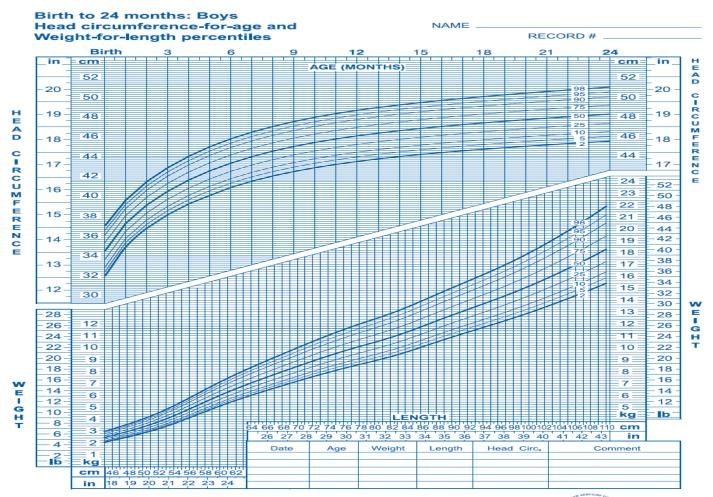




Published by the Centers for Disease Control and Prevention, November 1, 2009 SOURCE: WHO Child Growth Standards (http://www.who.int/childgrowth/en)











Outline

- Normal Growth and puberty
- Causes of short stature
- Approach to a short child

The ICP concept of growth:

Infancy

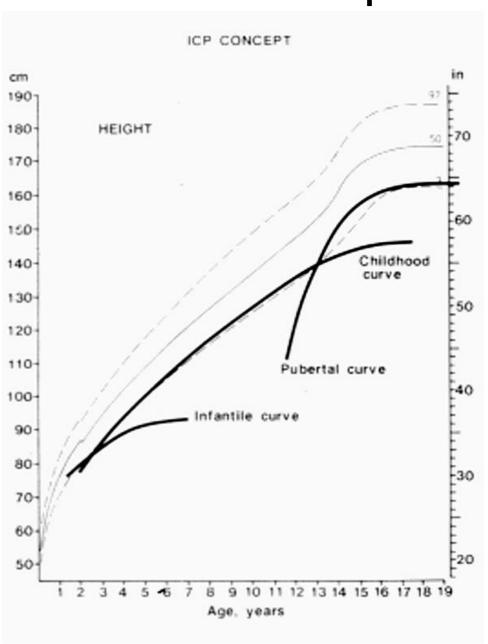
Childhood

Puberty

A mathematical model breaking down linear growth from birth to adulthood into 3 components that reflect the different hormonal phases of the growth process.

Karlberg J. Acta Paediatr Suppl 1989; 350: 70-94

ICP Concept



ICP Concept - Infantile Phase

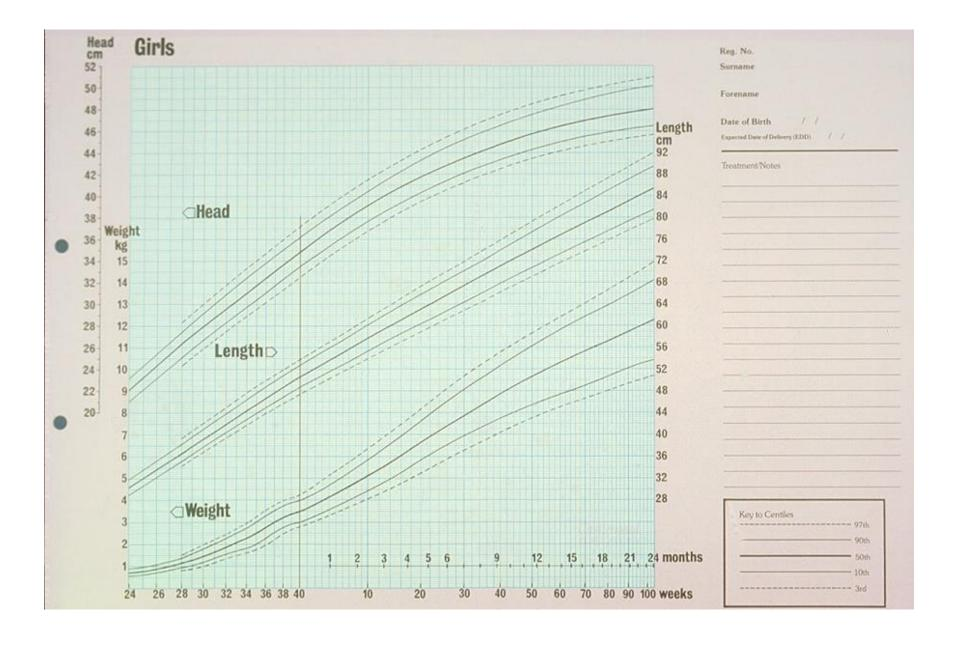
- Rapid period of growth from 0 2 years
- Continuation of the rapid but decelerating intra-uterine growth phase

Depends on factors such as nutrition, insulin and the insulin-like growth factors.

Largely independent of growth hormone

ICP Concept - Infantile Phase

- In general, birth size reflects intra-uterine environment,
 e.g. nutrition
- Birth size, therefore, has relatively poor correlation with final height.
- From birth to age 2, infant "tracks" on to his/her genetic centile, related to parental heights



ICP Concept - Childhood Phase

 Long phase of growth from 2 ~ 12 years (onset of pubertal growth)

Slower, slightly decelerating curve

Dependent on growth hormone & thyroxine

 Healthy child will stay on childhood (genetic) centile until puberty

ICP Concept - Pubertal Phase

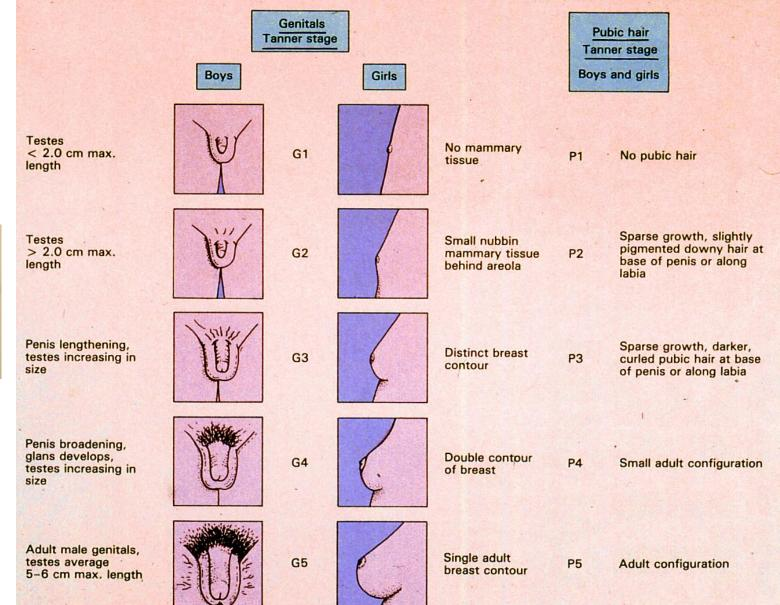
- From around age 12 (time of puberty) to final height
- Dependent on the sex steroid estrogen which is aromatised from testosterone and which causes an increase in growth hormone secretion
- Resulting growth acceleration is limited by fusion of the epiphyses (due to strogen in both sexes)

ICP Concept - Pubertal Phase

Variable growth phase in terms of :
 age of onset • duration • intensity

 95% of normal individuals will attain final heights within 2 standard deviations of midparental height (± 8.5 cm)

Pubertal (Tanner) staging





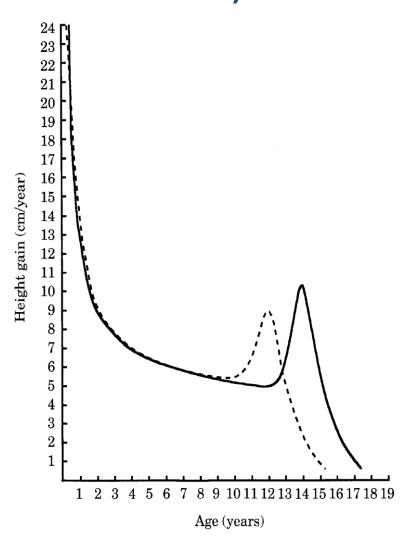
Stages of breast development versus height velocity in girls

B1 – prepubertal	Prepubertal (childhood phase)
B2 – breast budding	Increase in height velocity
B3 – breast mound	Peak height velocity B2-3
B4 – angle between areola and breast mound	Slowing of height velocity; onset of periods (menarche)
B5 – adult breast shape	Adult height

Genital stages versus height velocity in boys

G1 – prepubertal scrotum and penis, testicular volume <4 ml	Prepubertal – childhood phase
G2 – prepubertal penis, enlargement of scrotum, testes ≥ 4 ml	Still in childhood phase, therefore height velocity slower than in G1
G3 – penis begins to enlarge	Increase in height velocity
G4 – penis lengthens and broadens, testes ~12-15 ml	Peak height velocity
G5 – adult, testes ~ 15-20 ml	Significant further growth followed by final height

Height velocity graph showing different growth patterns in boys (solid line) and girls (dotted line)

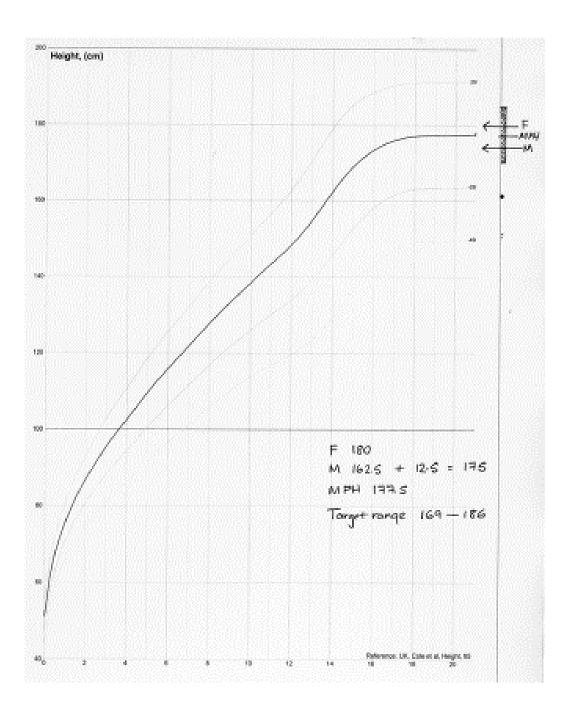


Mid-parental height and target range - girls

- Plot Mother's height on growth chart
- Plot Father's height minus 13 cm
- Plot the mid-parental height (MPH)
 (the mean of these two measurements)
- Plot the target range (MPH + 8.5 cm)

Mid-parental height and target range - boys

- Plot Father's height on growth chart
- Plot Mother's height plus 13 cm
- Plot the mid-parental height (MPH)
 (the mean of these two measurements)
- Plot the target range (MPH + 8.5 cm)



Essentials for growth assessment

- Reliable, accurate measuring equipment
- Accurate measurement of child & parents
- Calculation of decimal age and height velocity
- Careful plotting of growth chart
- Calculation of mid-parental height (MPH) and target range
- Pubertal staging
- Bone age assessment

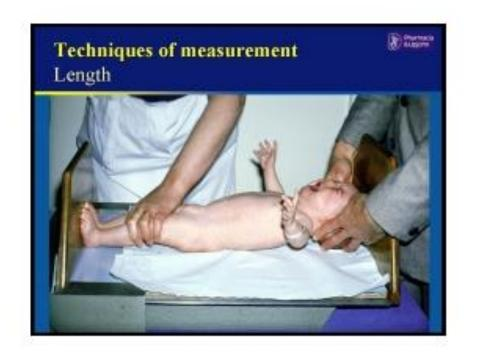
Measurement of Height

- Reliable, accurate measuring equipment
- Accurate measurement of child & parents!
- Frankfurt plane
- Stretched height
- Measurement of sitting height in selected cases





The 5th Congress of the Jordanian Society of Endocrinology, 11-14/5/2017





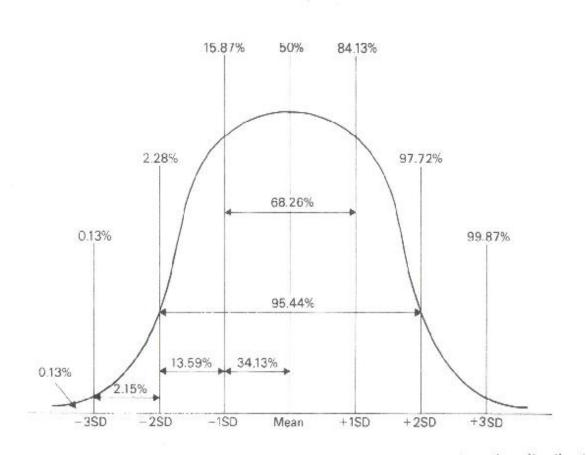
Evaluation of Growth

- How short is the child?
- Is the child's height velocity (HV) impaired?
- What is the child's likely adult height?
- Is the child growing on a centile appropriate for the genetic target height?

Is the child short?



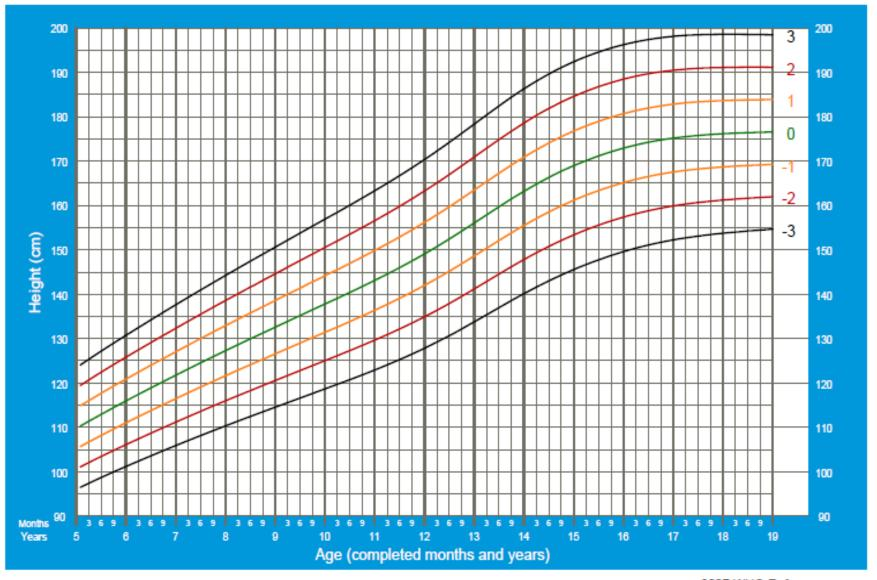
Relationship between centiles and standard deviations for values with a Gaussian distribution



Height-for-age BOYS

5 to 19 years (z-scores)

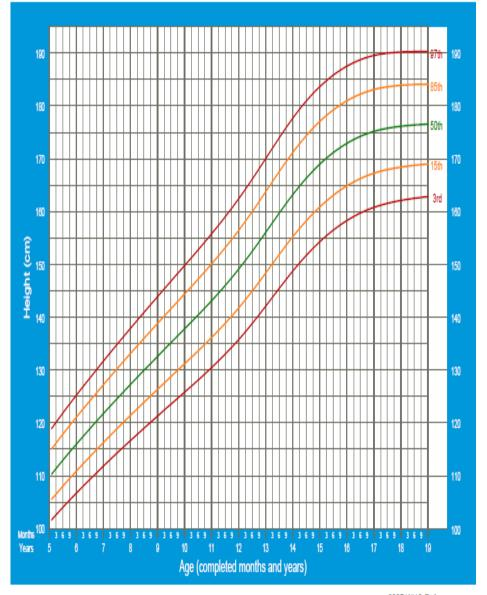




Height-for-age BOYS

World Healt Organizatio

5 to 19 years (percentiles)



2 to 20 years: Boys Stature-for-age and Weight-for-age percentiles NAME ______RECORD # _____

A adda a	r's Statu					a the co	J - C4	oh						12		3	1		15		16	17		18			20	cm-	⊏in-
Da	_	Ag	2	W	eight		r's St	Statu		Т	BI	ΛI*	=			Α	GI	E (ΥE	ΑF	RS		ŧ	ŧ			Ŧ,	JIII_	-76-
Da	160	Ag	J	**	eigiii		<u>'</u>	Jiaiu	16	+	Di	VII	+							Ŧ	F		ŧ	ŧ			=1	90	-10
										$^{+}$					F					ŧ			-	٠		= 95			- 74
													⇉		F								+	ŧ		-90	#1	85	
										_			_		F		Ħ		\angle	7	4					= 75	i = ,	80	_72-
										+			-					/	Z									0U <u>-</u>	- 70-
										+			-				1	7	\rightarrow	4		_	+	T		= 50	′∓1	75	
To Co	lculate	DMI: \A	/oight	(ka) i	Stat	turo	(cm)	. 0+	atur.	1/01	n) v	10.0	00			1	A	1	\pm	\neq	1					_25	5		- 68
io Ca		Weight									II) X	10,0				//			/	1			1	E			== 1	70	
in -		3	±4-	<u> </u>	Ξ,		- - -	E8	_		-10	1	,		Z		\angle	Ζ		X	1		-	t		=10	1	65	_66-
in =	cm	3-	-4-	-5	+	2	- / -	-0	-	9-	10	+1	1	1	X	/	1		4		\star		+	T			'='	00_	-64-
	160									Ħ				$A\!\!\!/$	7			Α	\rightarrow	4	\prec		#	ŧ			≢1	60	
62 =													Λ	4		/	\angle			1				Ė			٠,		<u>-</u> 62-
<u></u>	-155									Ħ		1	4	\times	/			4						ŧ			=1	55	-00
60 =	-150-											\checkmark	X		١,		\angle			ŧ				E			-1	50-	_60-
58 ⁻										٥	1			1	X	Z	/			ŧ				F			Ŧ	-	
	145	-						Ħ			4	4	1	X	1	/	Ħ		#	ŧ	ŧ	Ħ	ŧ	ŧ			#		
56	140								/	Z)	4	\checkmark		4	7					Ŧ			Ŧ	F			٠,	I OE	000
54 ⁻	140							-/	\forall	И	/	-		4						Ŧ							=	105	230
54 _	135							//	otag				4	4						Ŧ	Ŧ		Ŧ	F			=1	100	220
52 ⁻								$\langle \cdot \rangle$			4	Z												E			_		E
	130						\mathbb{Z}		4		1	4			E					ŧ				Ė		- 95	1	95:	210
50 -	125					$/\!\!/$	47	Ζ	Z,	1														1				an:	200
48 ⁻	_120_				1		4	X	1													/		ŧ		= 90	1	_ 30 _	100
40_	120				$/\!\!/$	Ζ,	1		/	Ħ											/			Z			#	85	190
46-	-446				\not	Ζ,	1/			Ħ	#			#			Ħ			1	#	1	1	ŧ			#		180
	115				4/	Ź,	1			Ħ	+				E				/	1	\rightarrow		ŧ	ŧ		-75	; 🛨	80	Ε
44 =	110			X/	$/\!\!\!/$	1	4	Ħ		Ħ	#						Ħ	1		eq	#			-			#	75	170
42=			1/		4/	7													\times	7			1	F					160
	105	-			1					П							/	7	$\overline{}$	Ŧ	\checkmark					= 50	#	70	150
40 =	100		H	M												/	1			X				1				65	130
	100	-W													/				Χ			/		Ė		= 25	<u> </u>	.00	140
38=	=95	MX								Ħ				1		\vdash		Ź		,	1		\downarrow	\leq				60	130
36			/											4	Z		Z		/	1		Z			_	=10			-
	=90	$H\!\!/\!\!/\!\!/$					#	Ħ		Ħ	#		Λ	\times		Z		/			X		4		_		1	55:	120
34-	- 85											/	1		/		1		7	4	/		1	F				-50-	110
32-										Ħ		1		1	Ξ	1		\rightarrow	4	X	\nearrow		#	F			#		E
3Z <u> </u>	<u>=</u> 80										1	X	1	4	1		1		/	1									100
30=										/	X			/		/		4	4	Ŧ				F				40	90
00-									/	1		\angle	1		Z			/											
80=	_35							1	\checkmark		4			X	\vee	2				ŧ				E				35	- 80
70 ⁼									4		\nearrow	1	4	X	/												\pm		<u>-</u> 70∙
=	_ 30=						\checkmark		4	/			1	4									ŧ	ŧ			+	30	Ė.
60=	25						\geq			d		7		#	Ė		Ħ		=	ŧ	ŧ	Ħ	ŧ	ŧ			#	25	<u>60</u>
50=					+		4	Í,		4			Ħ		E		Ħ			ŧ	ŧ	Ħ	ŧ	ŧ					<u></u> 50∙
=	<u>=</u> 20							1		Ħ	#		Ħ	#			Ħ		#	ŧ	ŧ	Ħ	#	ŧ			#	20	F
40=	-45						1	Ħ		Ħ	#		Ħ		E		Ħ			ŧ	ŧ	Ħ	ŧ	ŧ			#	40	- 40
30 ⁼	=15					Ħ		Ħ		Ħ	#		Ħ		F		Ħ		#	ŧ	ŧ	Ħ	ŧ	ŧ			+	15	30
Ξ	=10=					Ħ	+	Ħ		Ħ		Ψ	0//-			E	Ħ		-	ŧ	Ŧ		ŧ	ŧ			#	10	Ė
lb=	_kg=								_		AC		ı V F	- ΔF	(5)	-				_									lb

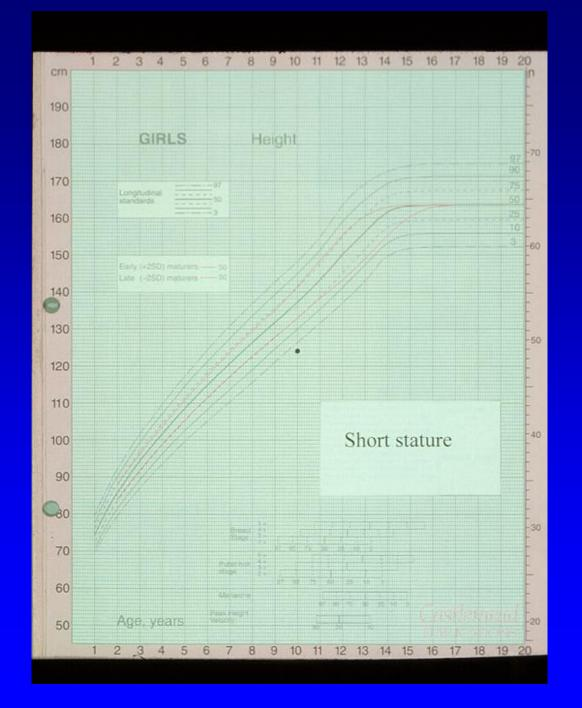
Published May 30, 2000 (modified 11/21/00).

SOURCE: Developed by the National Center for Health Statistics in collaboration with the National Center for Chronic Disease Prevention and Health Promotion (2000). http://www.cdc.gov/growthchats



Short stature:

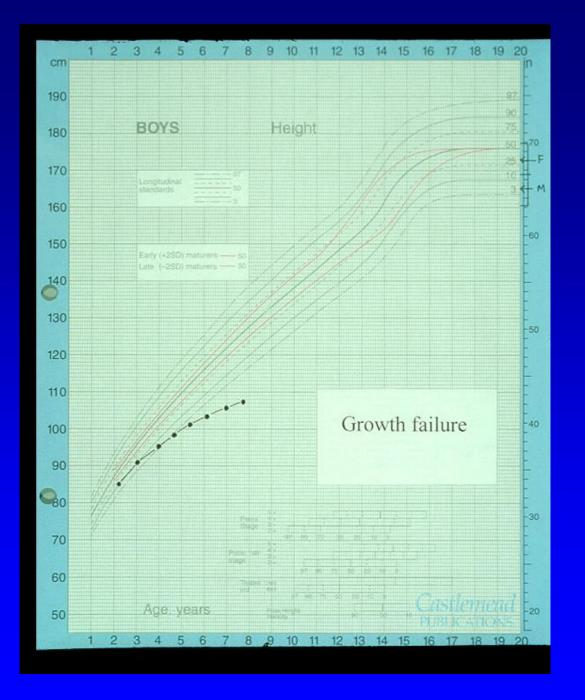
Height below 2 standard deviations from the mean. (3rd centile)



Is the child's height velocity (HV) impaired?

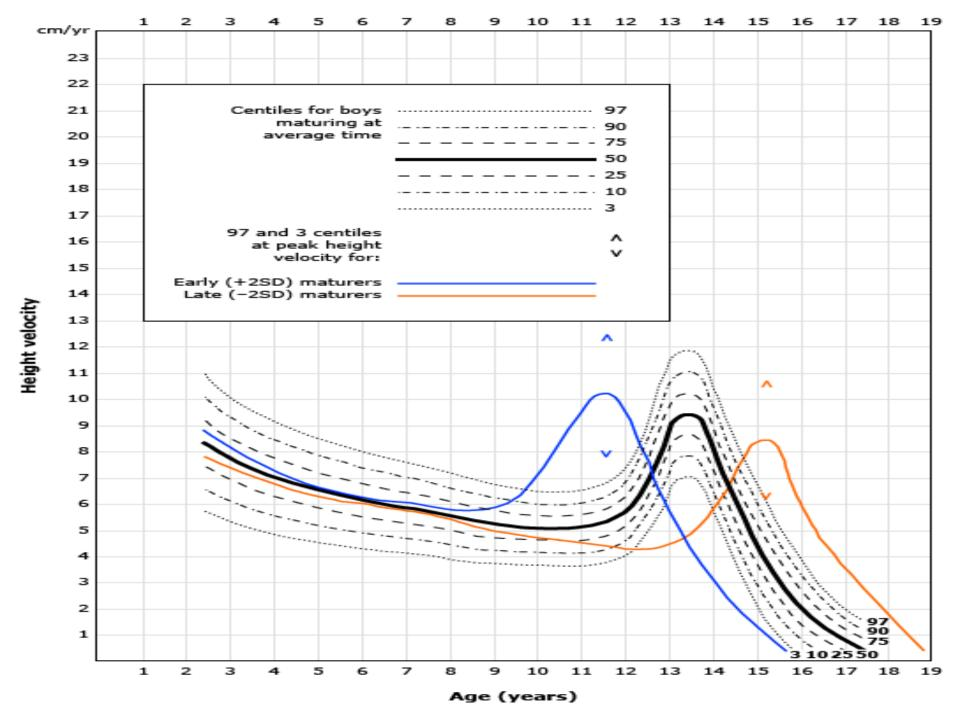
Growth failure:

- •Failure to maintain a <u>HV</u> that is appropriate for age and maturity.
- HV should be calculated in (cm/year) using accurate measurements of height and an interval between measurements of at least six months



For children two years and older, growth failure is likely if:

- The height-for-age curve has deviated downwards across two major height percentile curves.
- Or, if the child is growing slower than:
- Age 2-4 years: HV less than 5.5 cm/year
- Age 4-6: HV less than 5 cm/year
- Age 6 years to puberty:
- HV less than 4 cm/year for boys
- HV less than 4.5 cm/year for girls



Failure to thrive/weight faltering:

Term usually applied to infants and pre-school children, denoting failure to gain weight at an appropriate rate

What is the child's likely adult height?

- Many methods, different accuracies but in general it depends on:
- 1. Mid parental height (target height)
- 2. Bone age: Greulich & Pyle, Tanner Whitehouse...

X-ray of left hand and wrist for bone age assessment



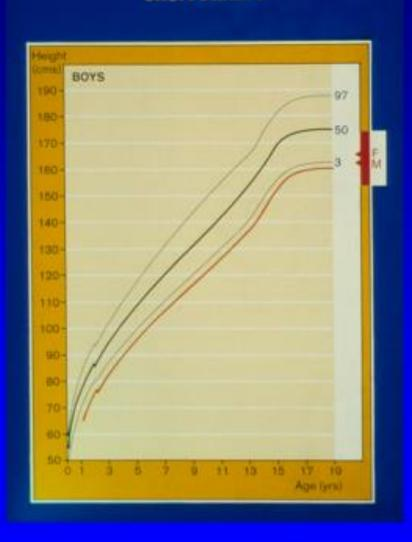
Causes of Short Stature

- Normal (genetic and constitutional delay)
- Small for gestational age
- Dysmorphic syndromes
- Skeletal dysplasias
- Chronic disease
- Endocrine
- Dire social circumstances!
- Idiopathic short stature

Normal genetic short stature

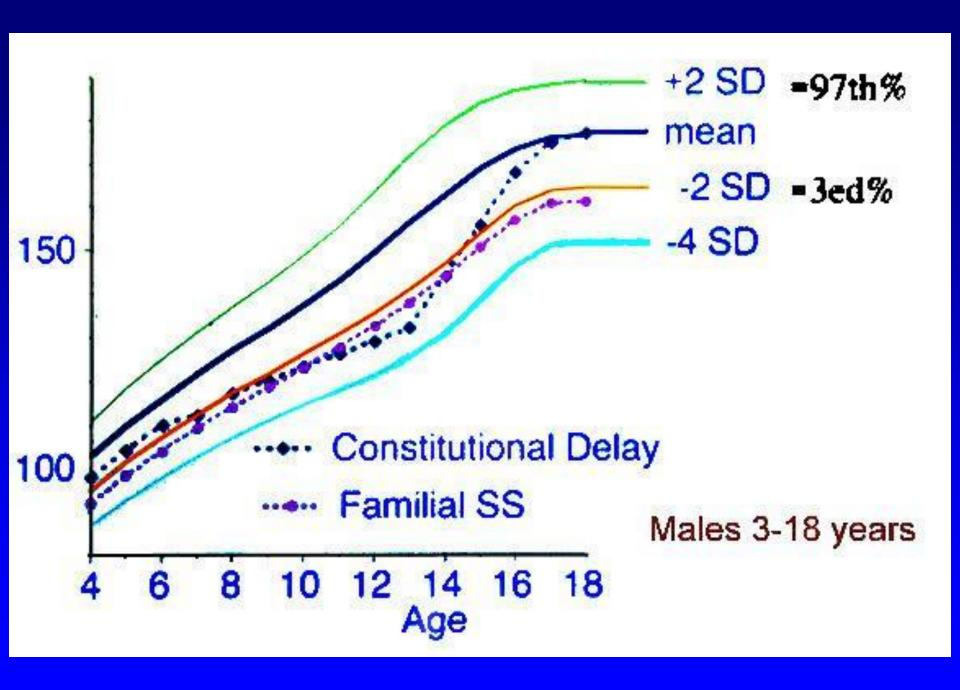
- Child short and normal
- Parent(s) short and normal
- Bone age not delayed
- Child destined to become short adult

Familial (genetic) short stature



Constitutional delay

- Child short, normal but looks younger than chronological age
- Parent(s) not short, but may have been so in childhood
- Bone age delayed
- Late puberty and catch-up growth
- Final height usually in lower half of target range



Intrauterine growth retardation (IUGR)

- Asymmetric (HC>L>Wt)
 3rd trimester malnutrition; catch-up growth during infancy; normal childhood growth and final height
- Symmetric (HC=L=Wt) prolonged intrauterine malnutrition; catch-up growth in infancy partial/absent; short stature in childhood despite normal growth rate; short adult

- Most infants born small for gestational age (SGA) experience catch-up growth by two years of age
- About 10 % of SGA infants, particularly those born with more severe SGA, do not experience catch-up growth to reach the normal range by two years of age.

Dysmorphic syndromes

- Turner
- Noonan
- Silver Russel
- William
- Prader-Willi













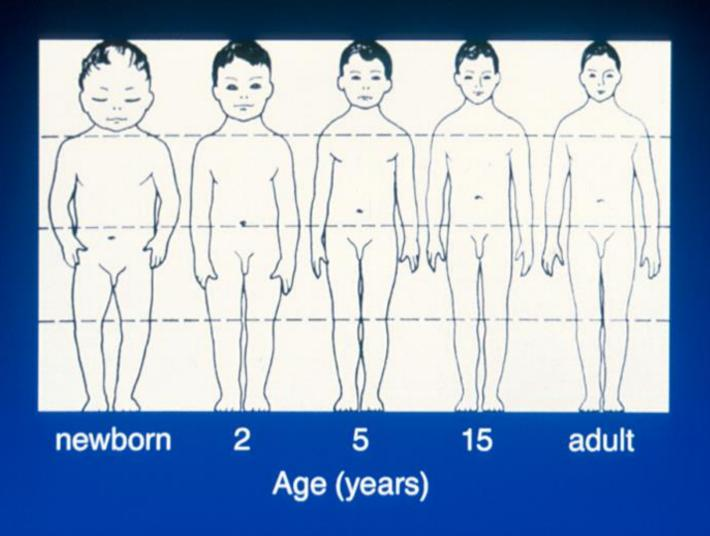




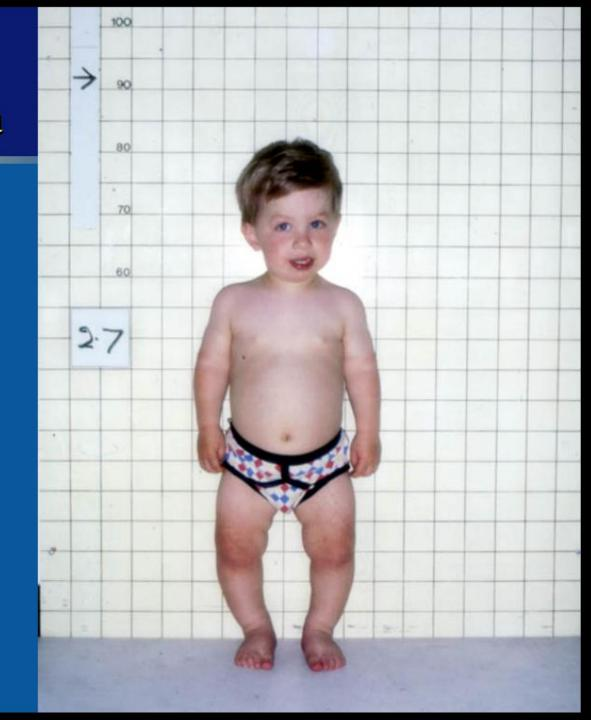
Skeletal dysplasia

- Frank skeletal abnormality affecting
 - epiphyses (epiphyseal dysplasia)
 - metaphyses (metaphyseal dysplasia)
 - spine (spondyleal dysplasia)
 - in various combinations (e.g. spondyloepiphyseal dysplasia)
- Bone age tends to be advanced
- Adult height SDS < Childhood height SDS

Stature divided into quarters



Achondroplasia



Chronic systemic disease

Many different types

Any chronic condition (e.g. GI, cardiac, respiratory, renal, metabolic, CNS, joints) can cause short stature and/or slow growth

Chronic renal disease and GI disorders (e.g. coeliac disease) can be silent, and present with short stature.

Social and emotional short stature

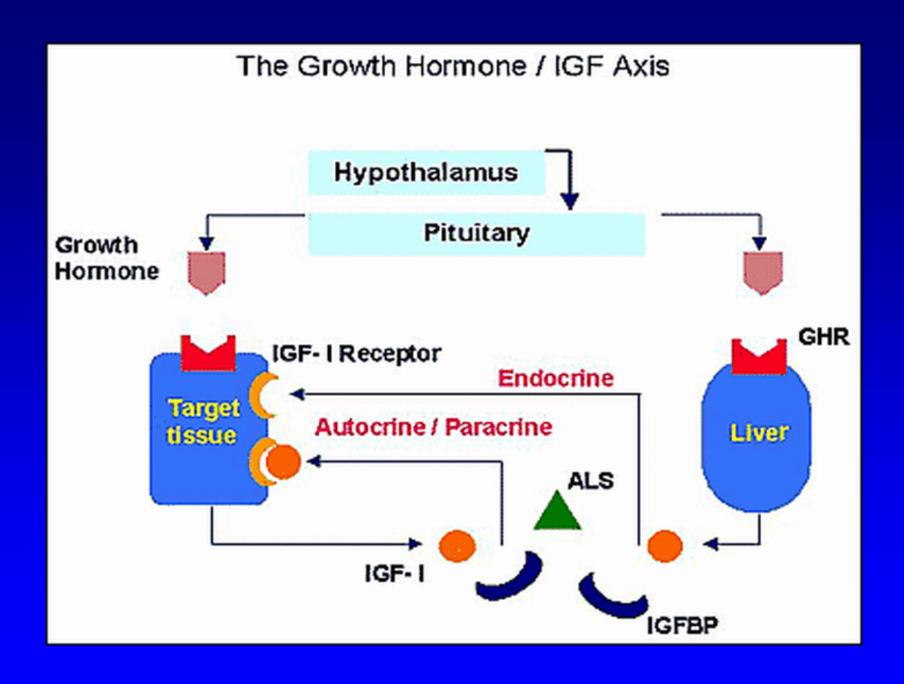
- Children from poor communities tend to be shorter than those from affluent areas
- Severe short stature with growth failure may result from emotional abuse/neglect (psychosocial deprivation)

Endocrine disorders

- Growth hormone deficiency and resistance
- Thyroxine deficiency
- Cortisol excess
- Precocious puberty
- Idiopathic short stature

Growth hormone

- anterior pituitary protein secreted by somatotrophs.
- antagonizes insulin action, promotes lipolysis in fat, and augments protein synthesis.
- Secretion is pulsatile
- Stimulated be sleep and exercise, inhibited by free fatty acids





L.J. Abernethy

Classification of growth hormone deficiency

- cause (congenital or acquired)
- nature (true permanent deficiency or functional/temporary insufficiency)
- severity (complete, severe or partial)
- whether isolated or part of multiple anterior pituitary deficiency

Causes of hypopituitarism

CONGENITAL

- Idiopathic
- Genetic defect
 - (i) isolated GH deficiency (AR, AD, X-linked)
 - (ii) multiple AP deficiency (eg PROP-1)
 - (iii) Prader-Willi synd
- Midline defects (e.g. septo-optic dysplasia)

ACQUIRED

- Tumours (e.g. craniopharyngioma, optic glioma)
- Surgery
- Cranial radiotherapy (e.g. for medulloblastoma)
- Granulomatous disease (e.g. Langerhans cell histiocytosis)

Idiopathic short stature

- Definitions vary according to different centres
- One definition is significant short stature (< -2.5 SD) not attributable to normal familial short stature or constitutional delay or to other causes of short stature
- Heterogenous condition which may include partial GH resistance, mild skeletal dysplasias etc.

Evaluation of the child with short stature - history

- History of growth pattern and previous measurements
- Parental heights, puberty
- Birthweight,postnatal hx
- General health
- Psychosocial situation

Evaluation of the child with short stature - auxology

- Accurate measurement of child and parents
- Sibling measurement in selected cases
- Plot height and weight (nice dots!)
- Sitting height and leg length if disproportion suspected
- Plot mid parental height and target range
- Bone age by single observer

Evaluation of the child with short stature - examination

- General appearance and nutrition
- Body proportions
- Dysmorphic features
- Systemic examination including heart
- BP
- Pubertal status
- Fundi

Investigation of short stature

- Low threshold for karyotype in girls with short stature.
- Short stature screening
- Further short stature investigation

Short stature screening

- FBC and film, ESR, TTG a'bodies,LFT,Blood gas
- Karyotype
- TFT, IGF-1,IGFBP3, prolactin, cortisol
- Creatinine, Lytes, calcium and phosphate
- Urinalysis and culture

Further investigation of short stature

- Endocrine stimulation testing
 - ITT/arginine/clonidine/glucagon
- Pituitary imaging
- Genetic evaluation clinical, laboratory
- Skeletal survey

Low Incidence of Pathology Detection and High Cost of Screening in the Evaluation of Asymptomatic Short Children

Stephanie Sisley, MD1,*, Marcela Vargas Trujillo, MD2,**, Jane Khoury, PhD3, and Philippe Backeljauw, MD1

Treatment

• Treat the cause.

Conditions where growth hormone therapy is recommended

- Growth hormone deficiency
- Turner syndrome/Noonan Syndrome/SHOX
- Prader-Willi syndrome.
- SGA with no catch up by 4 years
- Chronic renal insufficiency.
- ISS ??

Treatment of GH deficiency

Recombinant human growth hormone (RHGH)

- Daily bedtime subcutaneous injections of aqueous solutions of biosynthetic (recombinant) GH
- Follow up q 3 months

norditropin* nordilet* 5mg/1.5 ml

norditropin" nordilet "10mg/1.5 ml

IU Dose 0.13 0.39 0.27 0.81 0.40 1.20 0.53 1.59 0.67 2.01 2.40 0.80 0.90 2.79 1.07 3.21 1.20 3.60 3.99 1.47 4.41 1.60 4.80 1.87 5.61 2.00 6.00 6.31 2.27 6.81 2.40 2.53 7.59 2.67 8.01 2.80 8.40 2.93 8.79 3.07 9.21 3.20 9.60 3.33 9,99 3.47 10.41 3.60 10.80 3.73 11.19 3.87 11.61 norditropin[®] nordilet[®] 15mg/1.5 ml

0.20
0.60 3 1.80 0.80 4 2.40 1.00 5 3.00 1.20 6 3.60 1.40 7 4.20 1.60 8 4.80 180 9 5.40 2.00 10 6.00 2.20 11 6.60 2.40 12 7.20 2.60 13 7.80 2.80 14 8.40 3.00 15 9.00 3.20 16 9.60 3.40 17 10.20 3.60 18 10.80 3.80 19 11.40 4.00 20 12.00 4.20 21 12.60 4.40 22 13.20
0.80
1.00
1.20 6 3.60 1.40 7 4.20 1.60 8 4.80 180 9 5.40 2.00 10 6.00 2.20 11 6.60 2.40 12 7.20 2.60 13 7.80 2.80 14 8.40 3.00 15 9.00 3.20 16 9.60 3.40 17 10.20 3.60 18 10.80 3.80 19 11.40 4.00 20 12.00 4.20 21 12.60 4.40 22 13.20
1.40 7 4.20 1.60 8 4.80 180 9 5.40 2.00 10 6.00 2.20 11 6.60 2.40 12 7.20 2.60 13 7.80 2.80 14 8.40 3.00 15 9.00 3.20 16 9.60 3.40 17 10.20 3.60 18 10.80 3.80 19 11.40 4.00 20 12.00 4.20 21 12.60 4.40 22 13.20
1.60 8 4.80 180 9 5.40 2.00 10 6.00 2.20 11 6.60 2.40 12 7.20 2.60 13 7.80 2.80 14 8.40 3.00 15 9.00 3.20 16 9.60 3.40 17 10.20 3.60 18 10.80 3.80 19 11.40 4.00 20 12.00 4.20 21 12.60 4.40 22 13.20
180 9 5.40 2.00 10 6.00 2.20 11 6.60 2.40 12 7.20 2.60 13 7.80 2.80 14 8.40 3.00 15 9.00 3.20 16 9.60 3.40 17 10.20 3.60 18 10.80 3.80 19 11.40 4.00 20 12.00 4.20 21 12.60 4.40 22 13.20
2.00 10 6.00 2.20 11 6.60 2.40 12 7.20 2.60 13 7.80 2.80 14 8.40 3.00 15 9.00 3.20 16 9.60 3.40 17 10.20 3.60 18 10.80 3.80 19 11.40 4.00 20 12.00 4.20 21 12.60 4.40 22 13.20
2.20 11 6.60 2.40 12 7.20 2.60 13 7.80 2.80 14 8.40 3.00 15 9.00 3.20 16 9.60 3.40 17 10.20 3.60 18 10.80 3.80 19 11.40 4.00 20 12.00 4.20 21 12.60 4.40 22 13.20
2.40 12 7.20 2.60 13 7.80 2.80 14 8.40 3.00 15 9.00 3.20 16 9.60 3.40 17 10.20 3.60 18 10.80 3.80 19 11.40 4.00 20 12.00 4.20 21 12.60 4.40 22 13.20
2.60 13 7.80 2.80 14 8.40 3.00 15 9.00 3.20 16 9.60 3.40 17 10.20 3.60 18 10.80 3.80 19 11.40 4.00 20 12.00 4.20 21 12.60 4.40 22 13.20
2.80 14 8.40 3.00 15 9.00 3.20 16 9.60 3.40 17 10.20 3.60 18 10.80 3.80 19 11.40 4.00 20 12.00 4.20 21 12.60 4.40 22 13.20
3.00 15 9.00 3.20 16 9.60 3.40 17 10.20 3.60 18 10.80 3.80 19 11.40 4.00 20 12.00 4.20 21 12.60 4.40 22 13.20
3.20 16 9.60 3.40 17 10.20 3.60 18 10.80 3.80 19 11.40 4.00 20 12.00 4.20 21 12.60 4.40 22 13.20
3.40 17 10.20 3.60 18 10.80 3.80 19 11.40 4.00 20 12.00 4.20 21 12.60 4.40 22 13.20
3.60 18 10.80 3.80 19 11.40 4.00 20 12.00 4.20 21 12.60 4.40 22 13.20
3.80 19 11.40 4.00 20 12.00 4.20 21 12.60 4.40 22 13.20
4.00 20 12.00 4.20 21 12.60 4.40 22 13.20
4.20 21 12.60 4.40 22 13.20
4.40 22 13.20
4.60 23 13.80
4.80 24 14.40
5.00 25 15.00
5.20 26 15.60
5.40 27 16.20
5.60 28 16.80
5.80 29 17.40

Clicks into mg
Dose in mg
Differs according to the indication of growth hormone treatment



Side Effects of GH Treatment

- Metabolic effects (hyperglycemia)
- Antibodies to growth hormone
- Progression of preexisting scoliosis
- Slipped capital femoral epiphysis
- Pseudotumor cerebri

- Transient gynecomastia
- Increased growth and pigmentation of nevi
- Carpal tunnel syndrome
- Edema / Arthralgia
- Hypothyroidism
- Second neoplasms
- Meningioma
- Pancreatitis



Horm Res 2009;72:206–217 DOI: 10.1159/000236082 Received: April 7, 2009 Accepted: June 15, 2009 Published online: September 29, 2009

Diagnostic Approach in Children with Short Stature

Wilma Oostdijk^a Floor K. Grote^a Sabine M.P.F. de Muinck Keizer-Schrama^b Jan M. Wit^a

^aDepartment of Pediatrics, Leiden University Medical Center, Leiden, and ^bDepartment of Pediatrics, Erasmus MC – Sophia Children's Hospital, Rotterdam, The Netherlands



The Journal of Pediatrics

Volume 164, Issue 5, Supplement, May 2014, Pages S1-S14.e6



Supplement

Etiologies and Early Diagnosis of Short Stature and Growth Failure in Children and Adolescents

Alan D. Rogol MD, PhD 1 & M, Gregory F, Hayden MD 2

Thank You